



Quantized Congestion Control (QCN) Experiences with Ethernet and RoCE

Liran Liss Mellanox Technologies





- Introduction
- Why QCN?
- Data plane
- Management
- QCN in ConnectX-3 and SwitchX
- Initial results
- Conclusions

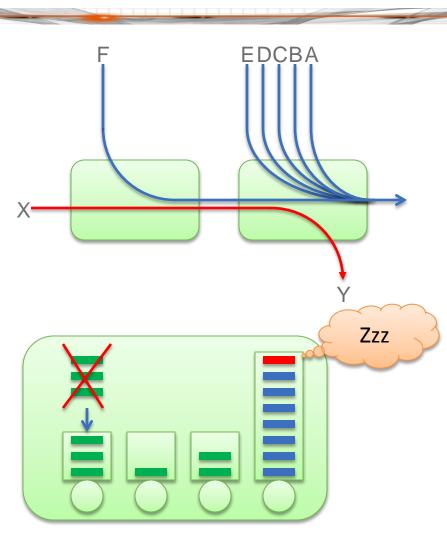
QCN Introduction



- IEEE standard (802.1Qau)
 - Provides congestion control for long-lived flows in limited BW-delay product networks
 - Part of the Data Center Bridging (DCB) protocol suite
 - ETS, PFC, QCN, DCBX
- Conducted at L2
 - Similar to IB FECN/BECN congestion management
 - Independent from L3 congestion control
 - E.g., ECN in TCP/DCTCP
- Suitable for HW implementations
 - Simple
 - Minimal state

Why QCN?

- Prevent congestion spreading
 - Mitigate victim flows
 - Important when PFC is used
- Control switch buffer utilization
 - Less impact on other flows
 - Handle bursts better
 - Mitigate incast
 - Improve latency





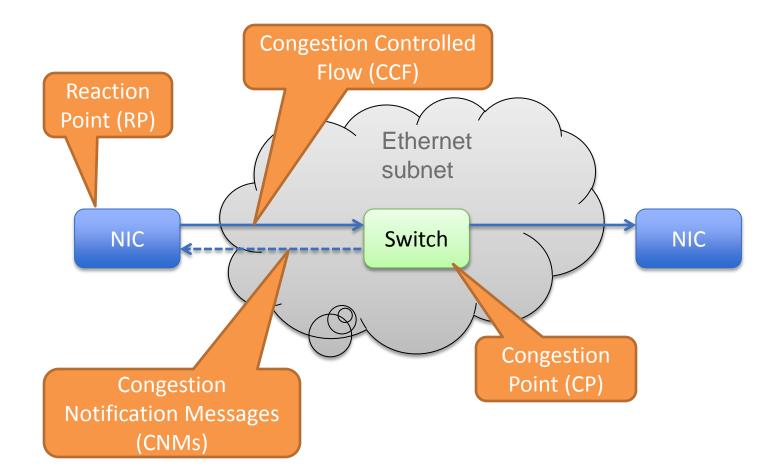
Tailored for DCB Environments



- Diverse traffic patterns
 - Partition-aggregate incast
 - Long running BW-hungry flows
 IPC
- Diverse traffic classes
 - Best effort lossy traffic
 - Critical lossless traffic

Data Plane

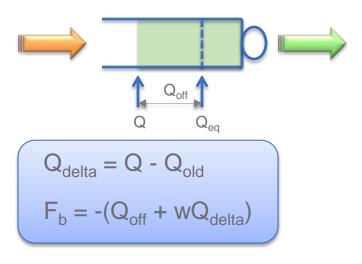


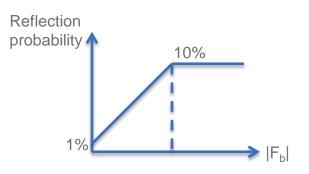


Congestion Point Behavior



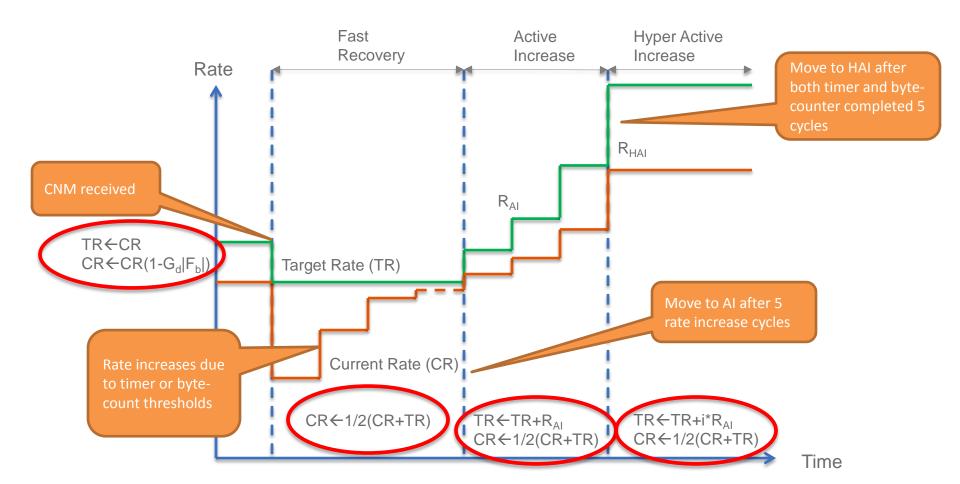
- Congestion feedback computed from Switch buffer state
 - Takes into account both the degree and trajectory of congestion
- Feedback sent directly to RP
- Statistical sampling
 - Sampling probability increases with congestion





Reaction Point Behavior





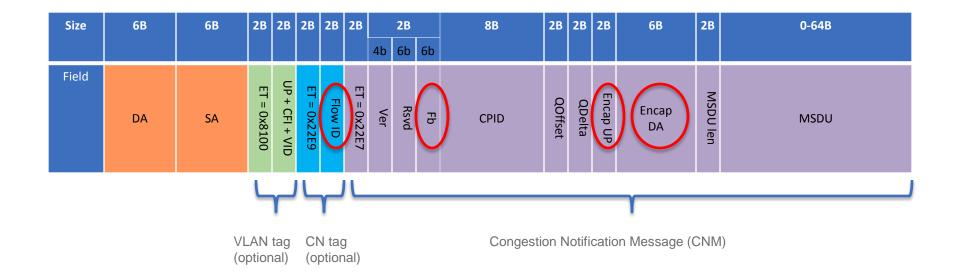
Flow Segregation



- Up to 7 Congestion Notification Priority Values (CNPVs)
 At least one User Priority dedicated for best effort traffic
- An endpoint may support multiple RPs per CNPV
 Grouped into Reaction Point Groups (RPGs) for configuration
- Congestion Controlled Flows (CCFs) determined solely by the RP
 - By Application
 - By DMAC
 - By 5-tuple hash
 - By QP
- Optional Flow ID may be injected by RP using Congestion Notification tags (CNtag)
 - Reflected back in CNMs

CNM Frame Format





QCN Management



- Congestion Notification Domains (CNDs)
 - A connected subset of switches and endpoints configured to support a CNPV
- CNDs must be defended
 - Accomplished by remapping CNPVs to non-CNPV priorities
- End to end configuration required
 - May be configured manually or by DCBX

QCN in ConnectX-3 and SwitchX

- ConnectX-3
 - HW RP implementation
 - Reaction to CNMs within usecs
 - Operation transparent to SW
 - A must for offloaded protocols such as RoCE
 - Thousands of RPs
- SwitchX
 - CP Active queue management
- Ethernet driver
 - Multiple flow queues per priority
 - Selected based on L2/3/4 hash
- RoCE driver
 - Each QP constitutes its own flow queue

Initial Testing

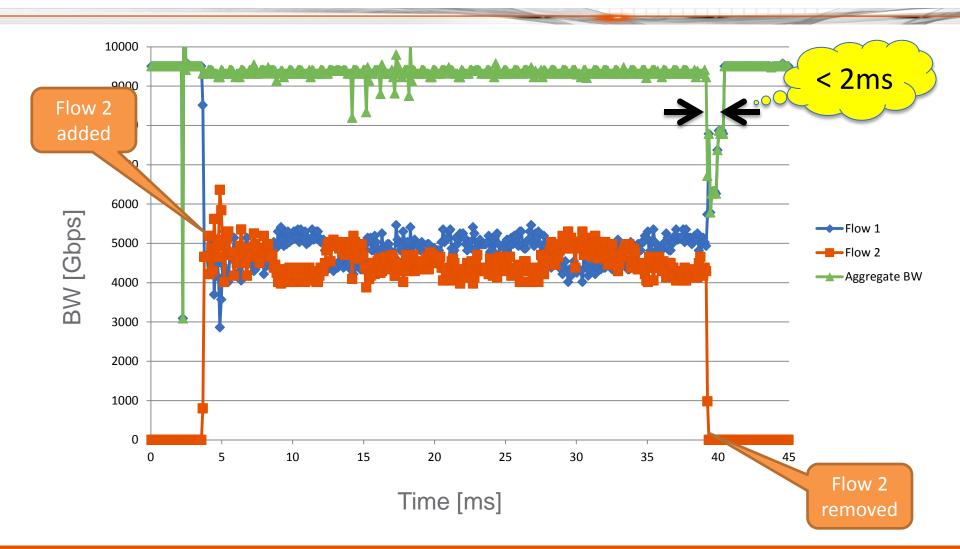


- Experimental setup
 - 2 ConnectX-3 HCAs
 - SX1036 switch (SwitchX)
- Manual CND configuration
- Traffic pattern
 - Both ports of requestor HCA target the same responder port
 - Tested the dynamic response to congestion



QCN Convergence





Observations




- Rapid convergence
 - Under 2ms
- Stable
 - Small oscillations
 - Negligible underflow
 - >99% utilization of congested link
 - No overflows in steady state
 - No pause frames while enabling PFC/global-pause
 - No packet loss while disabling pause





- QCN offers important benefits to DCB environments
 - Lossless and lossy flows can happily live together
- Efficient HW implementation in ConnectX-3 and SwitchX
 - Promising initial results
- Next steps
 - Multi-flow behavior
 - Complex setups
 - Measure real application benefits



Thank You

