
Scripts for InfiniBand Monitoring

Blake Caldwell April 30, 2015



ORNL is managed by UT-Battelle for the US Department of Energy



Monitoring tools

- IB Health Check
- D3.js visualizations
- Perfquery balancing

Available on github:

https://github.com/bacaldwell/



IB Health Check

- Host-based shell script
- Designed to be run from snmpd or from CLI
- Returns Nagios status code
 0: OK
 - 1: WARNING
 - 2: CRITICAL
 - 3: UNKNOWN



IB Health Check

- HCA and local link health
 - Local errors check (HCA port)
 - Remote errors check (switch port)
- PCI width/speed of each HCA
 - Identify failed hardware or firmware issues
 - Appropriate slot placement
- Port in up/active state
- Link speed/width matches capability
- SM lid is set



IB Health Check Output

CLI output

Two interfaces, no errors:

```
mlx4 1-ib0:OK ;; mlx4 1-ib1:OK ;;
```

Two interfaces, LinkDownedCounter above threshold triggers warning:

mlx4_1-ib0:WARNING - Direct-attached ddn-d-1 HCA-1 port 2: [LinkDownedCounter == 48] ;; \
mlx4 1-ib1:WARNING - Direct-attached ddn-d-0 HCA-1 port 2: [LinkDownedCounter == 66] ;;

Nagios view

Host ≜ ∓	Service **	Status *+	Last Check 🛧	Duration *	Attempt	*+	Status Information **			
ninja17	IB_HEALTH	CRITICAL	08:55:47	3d 10h 12m 3	5s 10/10 #	10/10 #2 mlx4_0-ib0:CRITICAL - Link rate: 40Gbps is inappropriate for FDR IB ::				
select all (hosts) - unselect all - all problems - all with downtime										
Host * ∓	Service **	Status ★ ↓	Last Check 🛧	Duration **	Attempt *+	Stat	us Information 🛧			
	Service * ₹	Status ★ ↓	Last Check ★↓	Duration ★ ♦	Attempt **		us Information			
atlas-		Status **		Duration ★ 4d 21h 36m 7s	Attempt **	mlx4				
					·	mlx4_ errors	_1-ib0:CRITICAL - Link rate: 20Gbps is inappropriate for FDR IB - IB HCA			

select all (hosts) - unselect all - all problems - all with downtime



Configuration

/usr/local/etc/monitor ib health.conf

oss:mlx4 0:1:56 oss:mlx4 0:2:56 oss:mlx4 1:1:56 mds:mlx4 0:1:56

/usr/local/etc/ib_node_name_map.conf

1″

2"

3"

# Compute nodes		
0x0002c903001c5e31	"oss1"	
0x0002c90300dde441	"oss2"	
# Core switch		
0x0002c903008726a0	"ibsw-core1	Spine 1'
0x0002c903008726b0	"ibsw-core1	Spine 2'
0x0002c903008726c0	"ibsw-core1	Spine 3'
0x0002c903008476d0	"ibsw-corel	Line 1"
0x0002c90300847790	"ibsw-corel	Line 2"
0x0002c903008477f0	"ibsw-corel	Line 3"



D3.js visualizations

- Explored pydot for visualizations IBUG 2013
 - Too much information, wanted ability to collapse by switch (or chassis)
- Discovered of D3.js from Florent's IBUG 2014 presentation
 - JavaScript library written by Mike Bostock of New York Times
- Demo
 - https://github.com/bacaldwell/ib_d3viz



ib_d3viz Workflow

Create ibnetdiscover output file:

ibnetdiscover -p --node-name-map > fabric_ibnetdisc.out

Create JSON file describing a graph:

python ib_topology_graph.py -g fabric_graph.json fabric_ibnetdisc.out

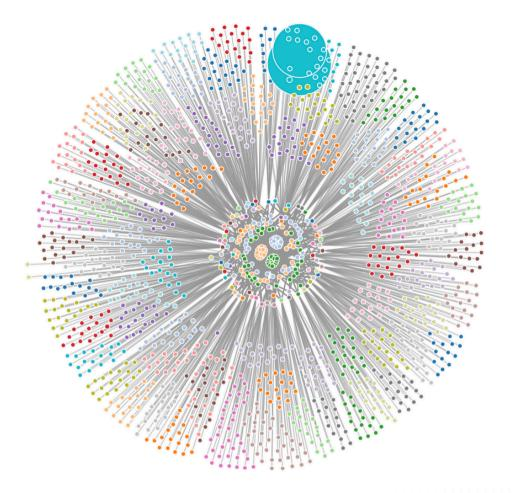
Creates JSON file describing a graph:

```
"links": [
    { "source": 0,
        "target": 1320,
...
],
"nodes": [
    { "group": 0,
        "name": "'node1601 HCA-1'",
```



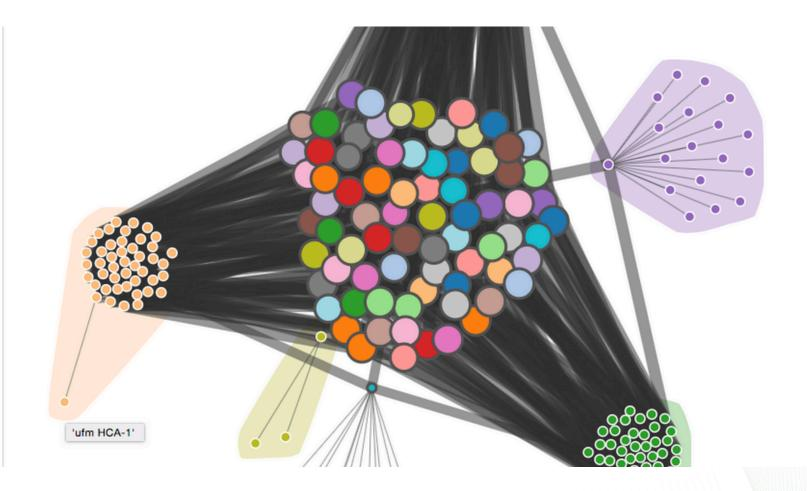
•••

Full topology with data overlay





Clustered graph with collapsible nodes



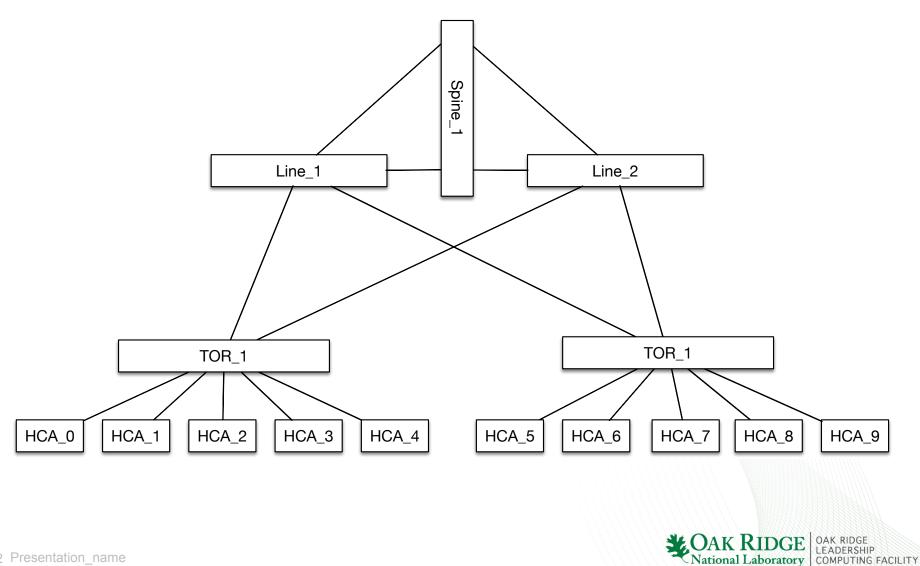


Balanced perfqueries

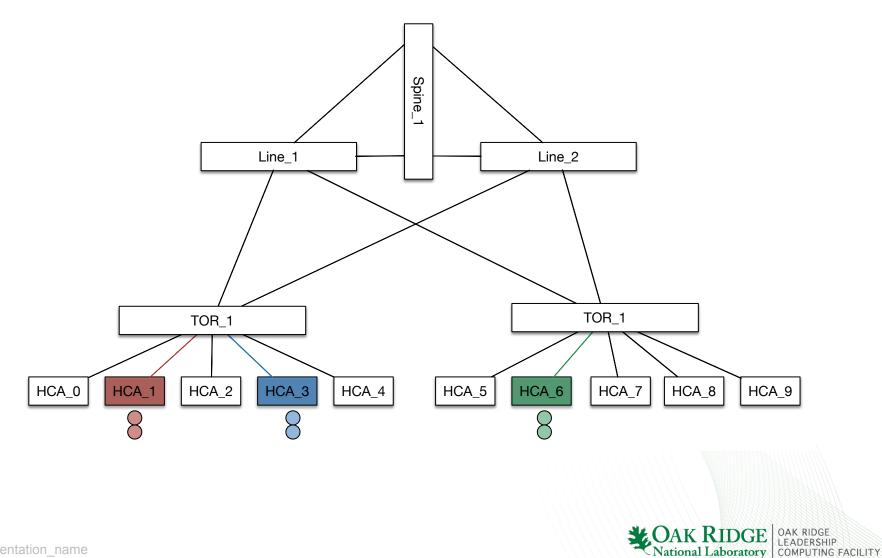
- 1. Ports that are the direct neighbor of a node will always get assigned to that node for querying.
- 2. All link endpoints that make up paths between the all nodes part of the current job are identified. The number of links identified at this step relates to the number of nodes in the job, but grows very quickly nearing the total number of links in the fabric.
- 3. These links are allocated to nodes that are found on in the switch's forwarding table (LFT) for that link's port on the switch. This is in the reverse direction from the perfqueries, so routes will not be completely balanced. However, the hop count will remain minimized in the reverse direction.
- 4. From step 3 some imbalances will arise, but are kept in check by a static threshold of a difference of 5 between the node assigned the least number of link endpoints to query and the most loaded node. If the node picked by step 3 is past the threshold, the allocation script will instead choose the node with the least number of LID/ports assigned to it.
- 5. The per-node list of link endpoints to query is written to a file to be read later by each node when starting the actual queries.



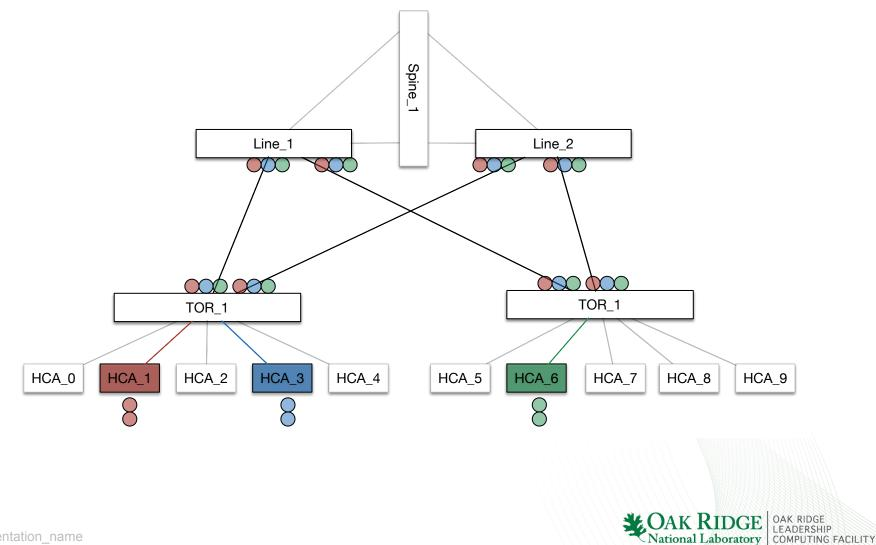
Distribution of queries



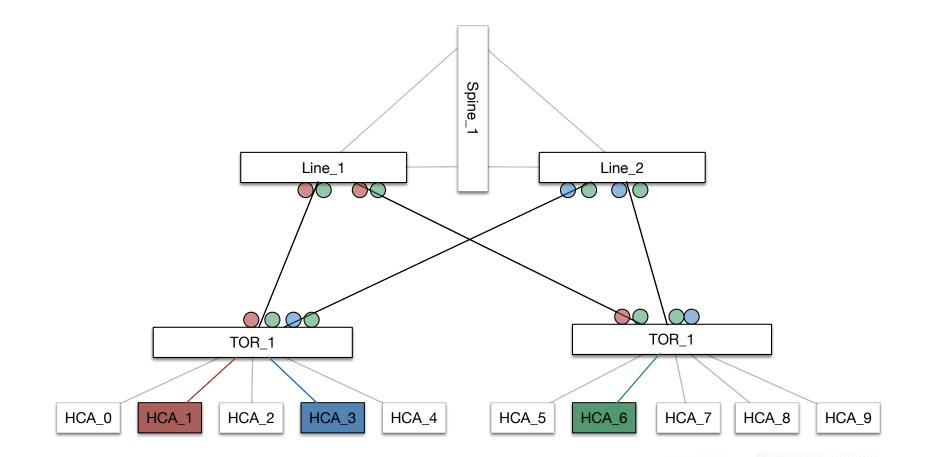
Start with local port and direct neighbor



Identify what else needs to be queried



Use lft to prune "far" HCAs

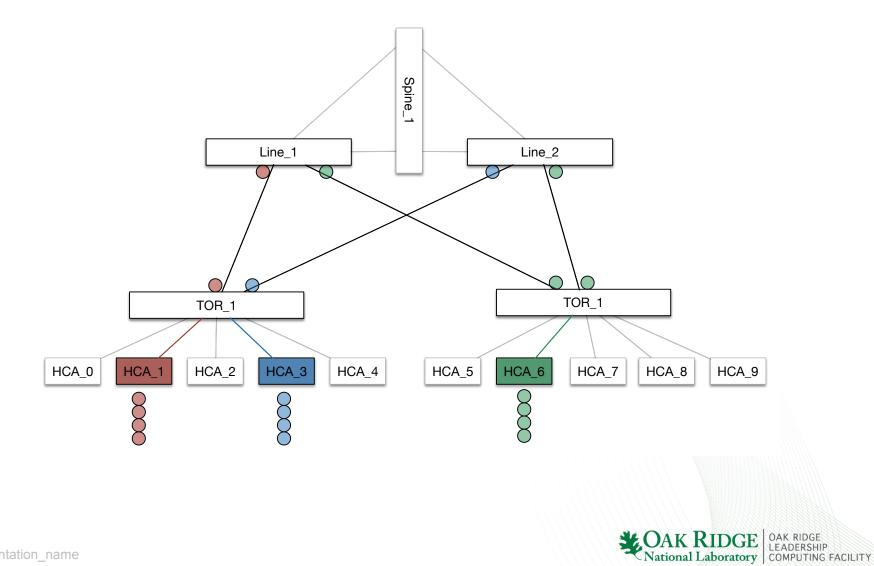


National Laboratory

¥,

15 Presentation_name

Take per-node list and run perfquery





- InfiniBand monitoring tools on github: <u>https://github.com/bacaldwell</u>
 - 1. scalable-monitoring/monitor_ib_health
 - 2. lb_d3viz
 - 3. balanced-perfquery

• Please contribute! ③

